

MIGRATION PROFILES

Part I. Global legal instruments related to international migration

States parties to United Nations legal instruments

ear ratified:	Year ratified:
1952 1949 ILO Migration for Employment Convention	1991 1989 Conv. on the Rights of the Child
- 1951 Refugee Convention	- 1990 UN Migrant Workers Convention
- 1967 Refugee Protocol	2013 2000 Human Trafficking Protocol
 1975 ILO Migrant Workers Convention 	2013 2000 Migrant Smuggling Protocol

Part II. Population indicators

Population estimates

	1990	2000	2010	2013
Males ('000)	5 341	5 595	5 672	5 662
Females ('000)	5 259	5 543	5 610	5 603
Total ('000)	10 601	11 138	11 282	11 266
Percentage urban population	73	76	75	75
Percentage rural population	27	24	25	25

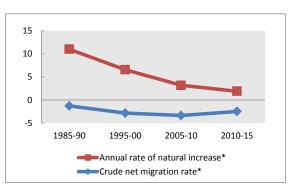
	1985-90	1995-00	2005-10	2010-15
Average annual rate of change	0.97	0.37	-0.02	-0.06
Annual rate of natural increase*	11.02	6.57	3.19	1.90
Crude net migration rate*	-1.29	-2.82	-3.37	-2.49
Total net migration ('000)	-67	-156	-190	-140
* Per 1,000 population				

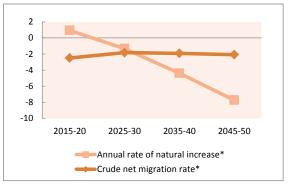
Projected change in total population by component (x 1000)

	2015-20	2025-30	2035-40	2045-50
Total population at end of period	11 162	10 847	10 267	9 392
Population change during period	-87	-172	-329	-472
Annual rate of natural increase*	0.94	-1.32	-4.39	-7.72
Crude net migration rate*	-2.50	-1.83	-1.92	-2.08
* Per 1,000 population				

Projected change in working-age (15-64) population (x 1000)

	2015-20	2025-30	2035-40	2045-50
Medium variant	-158	-591	-562	-322
Zero-migration variant	-40	-489	-457	-233
Difference	-118	-102	-104	-88





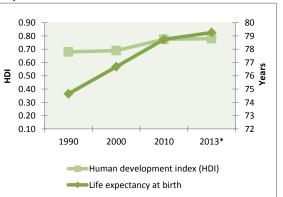
Part III. Development indicators

Development indicators (years are approximate for some indicators / countries)

	1990	2000	2010	2013*
Life expectancy at birth	74.6	76.7	78.7	79.3
Adult literacy rate (ages 15 and older)		99.8	99.8	
Combined gross enrolment ratio in				
education (per cent)	68.0	74.4	95.6	90.7
GDP per capita (PPP in thousands of US				
dollars)				
Human development index (HDI)	0.68	0.69	0.78	0.78
* 2013 or latest available				

Remittances (years are approximate for some indicators / countries)

	1990	2000	2010	2012*
Inflows (millions of US dollars)				
Outflows (millions of US dollars)				
Inflows as a share of GDP (%)				
* Estimate				



Cuba



Cuba

Part IV. International migrant stocks

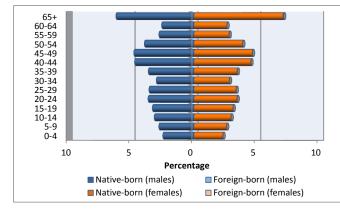
International migrant stock by age and sex

		1990	
_	Male	Female	Total
0-4	226	224	450
5-9	215	221	436
10-14	349	370	719
15-19	226	259	485
20-24	337	460	797
25-29	328	480	808
30-34	338	475	813
35-39	458	650	1 108
40-44	485	750	1 235
45-49	611	988	1 599
50-54	940	1 450	2 390
55-59	2 127	2 677	4 804
60-64	3 083	2 919	6 002
65+	7 555	5 354	12 909
Total	17 278	17 277	34 555

2000			
Male	Female	Total	
125	107	232	
219	190	409	
321	284	605	
407	381	788	
366	380	746	
305	360	665	
323	452	775	
352	616	968	
343	685	1 028	
338	668	1 006	
358	667	1 025	
390	633	1 023	
386	519	905	
3 607	4 036	7 643	
7 840	9 978	17 818	

2013			
Male	Female	Total	
102	82	184	
108	92	200	
184	159	343	
200	195	395	
268	286	554	
295	343	638	
298	391	689	
284	439	723	
278	496	774	
303	549	852	
349	585	934	
394	583	977	
443	536	979	
3 756	4 179	7 935	
7 262	8 915	16 177	

Total population by age and sex, 2013



Migrant stock by origin (2013)

Top 5 countries or areas of origin	Total
Spain	5 008
Russian Federation	2 101
Haiti	966
Ukraine	639
United States of America	554
Total	9 268

Refugee population by origin (end 2012)

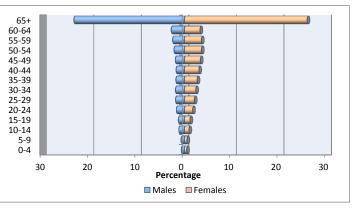
Top 5 countries or areas of origin	Total

Total

Tertiary students by origin (2013)

Top 5 countries or areas of origin	Total
Other	5 648
Bolivia (Plurinational State of)	4 394
Ecuador	1 809
China	1 651
Peru	1 394
Total	14 896

Migrant stock by age and sex, 2013



Migrant stock by destination (2013)

Top 5 countries or areas of destination	Total
United States of America	1 201 164
Spain	115 078
Italy	31 930
Puerto Rico	17 392
Mexico	13 920
Total	1 379 484

Refugee population by destination (end 2012)

Total

Total

Tertiary students by destination (2013)

Top 5 countries or areas of destination	Total
Spain	1 000
Italy	138
France	110
Germany	86
Brazil	74
Total	1 408



DEFINITIONS AND SOURCES

States parties to United Nations legal instruments : Indicates whether a country has ratified the relevant international instrument and if so, the year of ratification. The relevant instruments are the 1951 Convention relating to the Status of Refugees; the 1967 Protocol relating to the Status of Refugees, and the 1990 International Convention on the Protection of the Rights of All Migrant Workers and Members of their Families. In addition, two Protocols relevant to international migration supplement the United Nations Convention against Transnational Organized Crime, namely the 2000 Protocol to Prevent, Suppress and Punish Trafficking in Persons, Especially Women and Children and the 2000 Protocol against the Smuggling of Migrants by Land, Sea and Air. *Source* : United Nations Treaty Collection. See: http://treaties.un.org.

Males: De facto male population as of 1 July of the year indicated. Data are presented in thousands. *Source:* United Nations, Department of Economic and Social Affairs, Population Division (2013). World Population Prospects: The 2012 Revision.

Females: De facto female population as of 1 July of the year indicated. Data are presented in thousands. *Source:* United Nations, Department of Economic and Social Affairs, Population Division (2013). World Population Prospects: The 2012 Revision.

Total population: De facto population in a country, area or region as of 1 July of the year indicated. Figures are presented in thousands. *Source:* United Nations, Department of Economic and Social Affairs, Population Division (2013). World Population Prospects: The 2012 Revision.

Percentage urban population: Urban population as a percentage of the total population. *Source:* United Nations, Department of Economic and Social Affairs, Population Division (2012). World Urbanization Prospects: The 2011 Revision.

Percentage rural population: Rural population as a percentage of the total population. *Source:* United Nations, Department of Economic and Social Affairs, Population Division (2012). World Urbanization Prospects: The 2011 Revision.

Annual rate of change: Average exponential rate of growth of the population over a given period. It is expressed as a percentage. *Source:* United Nations, Department of Economic and Social Affairs, Population Division (2013). World Population Prospects: The 2012 Revision.

Annual rate of natural increase: Crude birth rate minus the crude death rate. Represents the portion of population growth (or decline) determined exclusively by births and deaths. *Source:* United Nations, Department of Economic and Social Affairs, Population Division (2013). World Population Prospects: The 2012 Revision.

Crude net migration rate: The ratio of net migration during the year to the average population in that year. The value is expressed per 1 000 inhabitants. *Source:* United Nations, Department of Economic and Social Affairs, Population Division (2013). World Population Prospects: The 2012 Revision.

Total net migration: Net number of migrants, that is, the number of immigrants minus the number of emigrants. It is expressed in thousands. *Source:* United Nations, Department of Economic and Social Affairs, Population Division (2013) World Population Prospects: The 2012 Revision.

Total population at end of period: Total population on 30 June of the final year of the period. Data are from the medium variant (see below) of the World Population Prospects. *Source:* United Nations, Department of Economic and Social Affairs, Population Division (2013). World Population Prospects: The 2012 Revision.

Population change during period: Total population change over a period, that is, the difference between the population at the end of the period and that at the beginning of the period. *Source:* United Nations, Department of Economic and Social Affairs, Population Division (2013). World Population Prospects: The 2012 Revision.

Medium variant: The medium projection variant combines the medium fertility assumption together with normal-mortality and normal international migration assumptions and is a central reference for trends over the longer term that results from the probabilistic approach that simulates future fertility paths for each country. *Source:* United Nations, Department of Economic and Social Affairs, Population Division (2013). World Population Prospects: The 2012 Revision.

Zero-migration variant: Under this assumption, the medium variant is modified so that international migration for each country is set to zero starting in 2010-2015. *Source:* United Nations, Department of Economic and Social Affairs, Population Division (2013). World Population Prospects: The 2012 Revision.

Life expectancy at birth: Number of years a newborn infant could expect to live if prevailing patterns of age-specific mortality rates at the time of birth stay the same throughout the infant's life. *Source:* United Nations, Department of Economic and Social Affairs, Population Division (2013). World Population Prospects: The 2012 Revision.

Adult literacy rate: The percentage of population aged 15 years and older who can both read and write with understanding a short simple statement on his/her everyday life. Generally, 'literacy' also encompasses 'numeracy', the ability to make simple arithmetic calculations. *Source:* United Nations Educational, Scientific and Cultural Organization. Institute for Statistics (2012). http://stats.uis.unesco.org

Combined gross enrolment ratio in education: Total enrolment in a specific level of education, regardless of age, expressed as a percentage of the eligible official school-age population corresponding to the same level of education in a given school year. For the tertiary level, the population used is that of the five-year age group following on from the secondary school leaving. *Source:* United Nations Educational, Scientific and Cultural Organization. Institute for Statistics (2012). http://stats.uis.unesco.org

GDP per capita (PPP in USD): Gross domestic product converted to international dollars using purchasing power parity rates. An international dollar has the same purchasing power over GDP as the U.S. dollar has in the United States. GDP at purchaser's prices is the sum of gross value added by all resident producers in the economy plus any product taxes and minus any subsidies not included in the value of the products. It is calculated without making deductions for depreciation of fabricated assets or for depletion and degradation of natural resources. Data are in current international dollars. *Source:* World Development Indicators - World Bank (2013).



Human development index (HDI): A composite measure of achievements in three basic dimensions of human development—a long and healthy life, access to education and a decent standard of living. For ease of comparability, the average value of achievements in these three dimensions is put on a scale of 0 to 1, where greater is better, and these indicators are aggregated using geometric means. *Source:* United Nations Development Program (2013). Human Development Report Office.

Remittances: Remittances are defined as the sum of workers' remittances, compensation of employees, and migrants' transfers. Regional aggregates were calculated by the United Nations Population Division. All data are reported in current U.S. dollars. Remittance *inflows* refer to the sum of workers' remittances, compensation of employees and migrants' transfers received by the country of enumeration, while *outflows* refer to remittance outflows by the country of enumeration. *Source:* World Bank staff calculation based on data from IMF Balance of Payments Statistics Yearbook 2012 and data releases from central banks, national statistical agencies, and World Bank country desks.

Remittance inflows as share of GDP: Source: World Bank staff calculation based on data from IMF Balance of Payments Statistics Yearbook 2012 and data releases from central banks, national statistical agencies, and World Bank country desks.

International migrant stock by age and sex: The mid-year (1 July) estimate of the number of people living in a country or area other than that in which they were born. If the number of foreign-born was not available, the estimate refers to the number of people living in a country other than that of their citizenship. *Source*: United Nations, Department of Economic and Social Affairs, Population Division (2013). Trends in International Migrant Stock: The 2013 Revision (United Nations database, POP/DB/MIG/Stock/Rev.2013). See: www.unmigration.org

Migrant stock by origin (2013): The five countries from which the largest numbers of migrants originate for the reporting country. *Source:* United Nations, Department of Economic and Social Affairs, Population Division (2013). Trends in International Migrant Stock: The 2013 Revision (United Nations database, POP/DB/MIG/Stock/Rev.2013).

Migrant stock by destination (2013): The five countries in which the largest numbers of migrants originating from reporting country reside. *Source:* United Nations, Department of Economic and Social Affairs, Population Division (2013). Trends in International Migrant Stock: The 2013 Revision (United Nations database, POP/DB/MIG/Stock/Rev.2013).

Refugee population by origin (end 2012): Persons by country of origin who are recognized as refugees under the 1951 Convention relating to the Status of Refugees and its 1967 Protocol or under the 1969 Organization of African Unity Convention Governing the Specific Aspects of Refugee Problems in Africa ; those granted refugee status in accordance with the United Nations High Commissioner for Refugees (UNHCR) Statute; those granted humanitarian status or temporary protection by the State in which they find themselves; those in refugee-like situations; and Palestinian refugees registered with UNRWA. Source : UNHCR (2013). 2012 Global Trends: Refugees, Asylum-seekers, Returnees, Internally Displaced and Stateless Persons. See: www.unhcr.org/statistics.

Refugee population (destination) (end 2012): Persons by country of destination who are recognized as refugees under the 1951 Convention relating to the Status of Refugees and its 1967 Protocol or under the 1969 Organization of African Unity Convention Governing the Specific Aspects of Refugee Problems in Africa ; those granted refugee status in accordance with the United Nations High Commissioner for Refugees (UNHCR) Statute; those granted humanitarian status or temporary protection by the State in which they find themselves; those in refugee-like situations; and Palestinian refugees registered with UNRWA. Sources : UNHCR (2013). 2012 Global Trends: Refugees, Asylum-seekers, Returnees, Internally Displaced and Stateless Persons. See: www.unhcr.org/statistics.

Tertiary students: Student population by **country of origin and destination** enrolled in programmes with an educational content more advanced than what is offered at ISCED levels 3 and 4. The first stage of tertiary education, ISCED level 5, covers level 5A, composed of largely theoretically based programmes intended to provide sufficient qualifications for gaining entry to advanced research programmes and professions with high skill requirements; and level 5B, where programmes are generally more practical, technical and/or occupationally specific. The second stage of tertiary education, ISCED level 6, comprises programmes devoted to advanced study and original research, and leading to the award of an advanced research qualification. *Source:* United Nations Educational, Scientific and Cultural Organization. Institute for Statistics (2012). http://stats.uis.unesco.org